


8 2 Factor Authentication (2FA)

Increase security and reduce fault risk

8 2FA



Contents

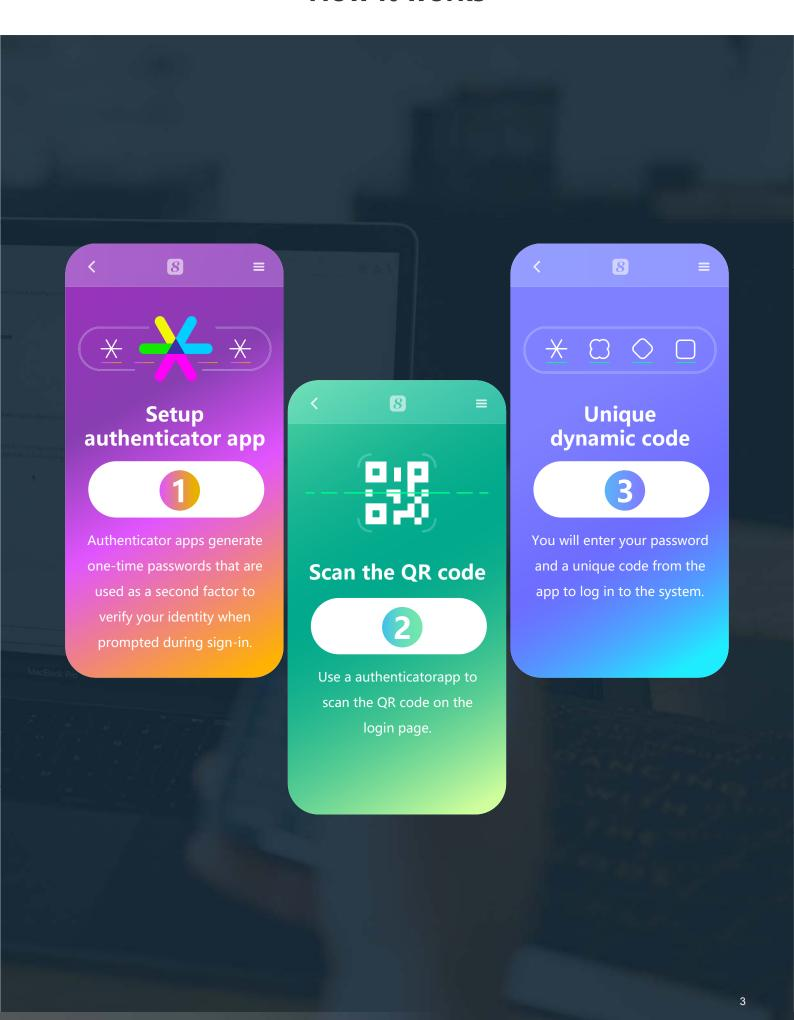
How it works

Setup the Authenticator app

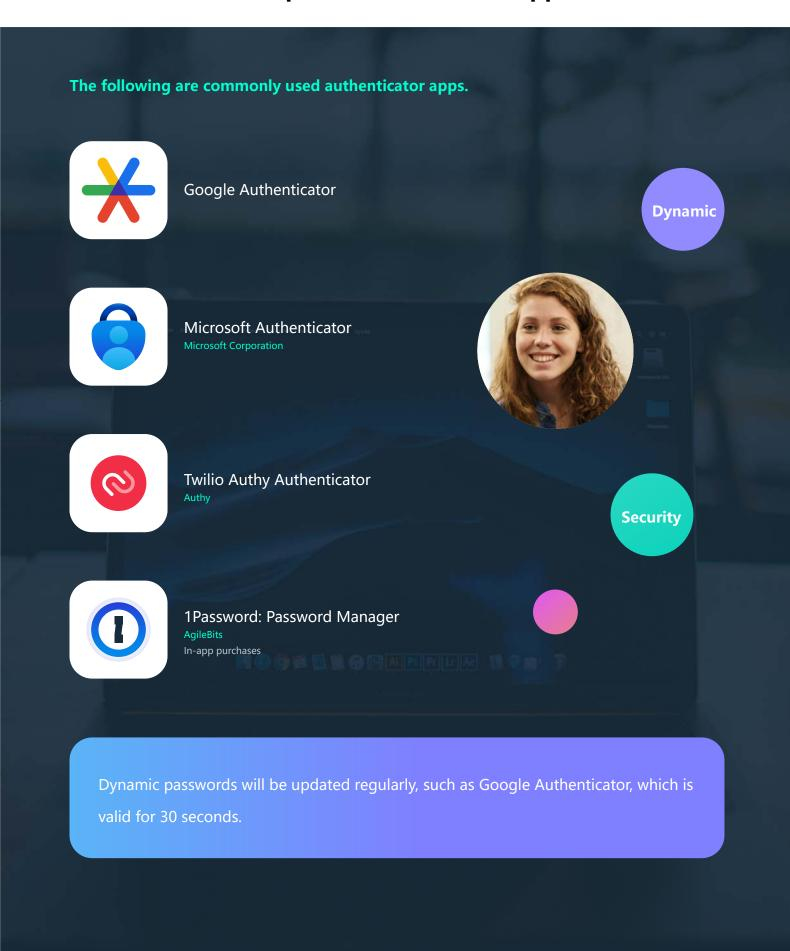
Steps to start



How it works

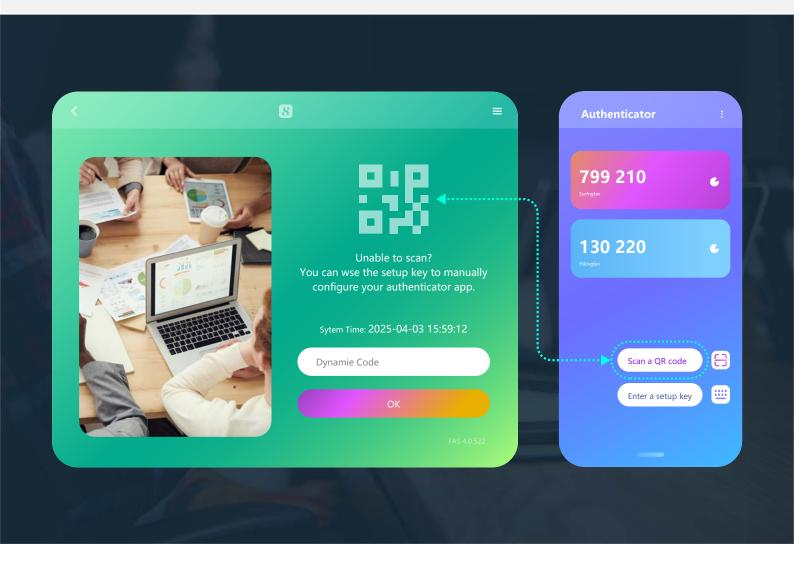


Setup the Authenticator app



Steps to start

- 1 Install a 2FA app (e.g., Google Authenticator) on your phone.
- 2 Login 8 via a PC browser for the first time and it will generate a QR code.



- 3 Scan the QR code via the 2FA app and it will bind 3 to the 2FA app.
- 4 Enter the one-time password generated by 2FA app on the 8 login page and login the 8.

- 8 can provide best combination of standard products & redevelopment services for enterprise management and over 500 corporations in Asia are using our following modules on-premises or SaaS:
- 8 SRM: Supplier Management, e-Procurement and e-Tender
- 8 PPM: Project and Portfolio Management
- **8 CRM**: Corporate Client CRM and Consumer CRM
- **8 Timesheet**: Resource Time and Cost Management
- 8 New Way: Visual Agile and Lean
- **8 Service**: Service Management
- **8 EDMS**: Electronic Document Management System
- **8 OA**: Office Automation
- **8 HCM**: Human Capital Management
- 8 All-in-one: Enterprise Full Automation





